Parks and Recreation Mission and Goals

Mission Statement

"The mission of the Greensboro Parks and Recreation Department is to provide diverse year-round leisure opportunities through the preservation of open space, park settings, recreational facilities and programs for the citizens of Greensboro. The benefits of leisure services are especially designed to meet the physical, mental, cultural, and social needs of our residents and visitors to our community, while enhancing the overall quality of life in Greensboro."

Goals (based on 2006-2007 Department Workplan)

- ✓ *Goal:* Continue the application of safe design principles intended to make neighborhood parks safer and in order to increase citizen usage.
- ✓ Goal: Youth First will continue encouraging and fostering partnerships with community and youth agencies that will strengthen collaboration efforts in order to provide safe environments for the youth.
- ✓ *Goal:* Through the Department's Safety and Training Division and Committee, provide safe facilities and environments for participants and staff.
- ✓ Goal: To update the Youth Citizens Police Academy and the Youth Citizen's
 Fire Academy by using evaluation and focusing on career development and
 teaching public safety.
- ✓ Goal: Develop programs, tournaments and leagues for families, ladies, seniors, industries and colleges that will enhance the overall operation of Gillespie Park and be inclusive of all cultural and economic groups.
- ✓ *Goal:* Increase and improve our cultural diversity programs through outreach and program accessibility.
- ✓ *Goal:* Emphasize each individual's right to participate by increasing participation numbers and facility use opportunities among currently low serviced groups (i.e. persons with disabilities, multicultural groups, minority groups, and the youth 3-6 years old.).
- ✓ Goal: Maintain the number of partnership agreements and foster improved community relationships with overall intent of providing a wider variety of athletics opportunities for participants.
- ✓ *Goal:* Continue a high level of more inclusive and family oriented programs and services in Mainstream Resources Unit.
- ✓ *Goal*: Improve the quality and number of the Senior Programs

- ✓ *Goal:* Increase participation in Greater Greensboro Senior Games and SilverArts by offering off-season training and workshops.
- ✓ *Goal*: To Increase the awareness and membership of GYC through a new marketing campaign.
- ✓ Goal: To plan programs and activities citywide for teens utilizing Parks & Recreation facilities based on individual needs.
- ✓ Goal: Research and develop a new athletic program in partnership with the MainStream Resources Unit, Athletic Section and Pony Baseball, Inc.
- ✓ Goal: Create a support group for the Greensboro Farmers' Curb Market
- ✓ *Goal*: Assist the City in recruitment and retention of quality business in order to improve the quality of life in Greensboro.
- ✓ Goal: Assist various community groups in increasing the number of nonbusiness hour visitors to the center city and improving the overall economic health of downtown Greensboro
- ✓ *Goal:* To perform strategic and long range planning functions for recreation facilities, open space and city park acquisition, design and development.
- ✓ *Goal:* Strengthen the Adventure Programming at the Lakes in order to attract regional attention and additional visitors participating in activities such as the Flying Frog and kayaking programs.
- ✓ Goal: To increase capacity and visibility of Greensboro Farmers' Curb Market
- ✓ Goal: To further develop David Caldwell Historic Park as a visitor destination through the construction of a privately funded Visitor Center and Mill
- ✓ *Goal*: Enhance the Greensboro Sportsplex in order to attract regional events for individuals with disabilities.
- ✓ Goal: Continue with the National Accreditation process by dedicating the necessary resources to meet and exceed national standards set forth by the National Parks and Recreation Association.
- ✓ *Goal*: Promote training opportunities for all employees in order to foster diversity and career development for future promotion.
- ✓ Goal: Develop a system to maintain our Park facilities through a strategy of controlled use and environmentally protected areas.

Appendix One

- ✓ *Goal:* Plan and provide a safe and comprehensive system of recreational trails for the citizens of Greensboro.
- ✓ Goal: Coordinate with Facilities and Engineering Phase I implementation of the Barber Park Master Plan
- ✓ *Goal*: Implement the design of the Gateway Garden
- ✓ *Goal:* Maintain and improve the department's general financial condition and ability to respond effectively to changes in community service demands and desires and to secure sufficient funding and resources to maintain existing facilities, resources and viable programs.
- ✓ Goal: Utilize the Department's Master Plan and Work plan as a guide for programs, facility development, and customer service delivery while adhering to the City's strategic goals.
- ✓ *Goal:* To implement a Facilities Inventory & Improvement Program (FIIP) in cooperation with the Field Operations Department and Facilities with the understanding that this Plan will become an integral part of the Department's CIP process.
- ✓ Goal: Work with Guilford County and the Bryan Foundation to begin
 construction of phase one for the city/county owned Bryan Park at Guilford
 County.
- ✓ *Goal:* Provide the necessary management to fully achieve the priorities identified by the Parks & Recreation Department, the City Manager's Office, and City Council.
- ✓ *Goal:* Research, analyze and implement customer friendly registration processes enabling the internal tracking of participants to better understand who our customers are and how they utilize our facilities and programs.
- ✓ Goal: Enhance customer service and efficiency in the department.
- ✓ Goal: Continue to provide a staff retreat for Center Supervisors for 2006/07 in order to promote professional growth and train PT staff with center responsibilities to meet accreditation standards.
- ✓ Goal: Continue to expand staff development in the MainStream Resources Unit.

Greensboro City County Mission and Goals

Mission Statement

"We exist to partner with the community to build the desired quality of life for Greensboro. All of our actions are guided by our commitment to and measured by our success in bringing public trust and the future we and the community desire. Critical to our success is maintaining a work environment, which fosters employees' commitment to public service and making a difference in the lives of citizens."

Vision Statement

"The City of Greensboro organization will live its core purpose and core values. We will work in trust with the community we serve and in trust within ourselves. We will partner with others, respect all opinions and concerns, reflect the community we serve and strive to maintain a shared sense of goals. We will have pride in employment with the City organization and will enjoy a high sense of commitment to public service. We will focus on collaborative efforts and strategic planning with elected officials and the community to ensue a desirable future."

Core Purpose

"We exist to partner with the community to build the desired quality of life for Greensboro. All of our actions are guided by our commitment to and measured by our success in bringing public trust and the future we and the community desire. Critical to our success is maintaining a work environment, which fosters employees' commitment to public service and making a difference in the lives of citizens. Therefore, building public trust is core to the existence of the organization. The central methods for building public trust include partnering with the community to build the desired quality of life and employee commitment to public service. Our core values define our organizational character. Discovery of the core values of the City of Greensboro was made through a series of exercises to identify the priorities and beliefs of the organization. The Core Values include: *Honesty, Integrity, Stewardship, and Respect*."

City of Greensboro FY 2006-07 Priorities

The following list identifies the city's seven priorities for the year. The first five items are restatements of City Council's priorities. The sixth and seventh items represent ongoing efforts to improve the organization. Note that Economic Development has been added as a council strategic priority. This list simply condenses existing sets of priorities in an attempt to more effectively communicate them.

- I. Public Safety
- II. Community Relations
 - A. Improved race relations

- B. Excellent customer service
- C. Effective communications with public and Council

III. Natural Resources and Growth Management

- A. Water and wastewater supply planning
- B. Comprehensive planning
- C. Housing
- D. Neighborhood planning

IV. Maintenance of City Assets

- A. Physical plant maintenance
- B. Employee development
- C. Long-term asset planning

V. Economic Development

VI. Stewardship of Resources

- A. Appropriate technology
- B. Funding equity
- C. Performance planning and measurement
- D. Alignment of services

VII. Organizational Improvement

- A. Customer Service
- B. Improved internal communications
- C. Increased interdepartmental cooperation
- D. Appropriate technology
- E. Focus on purpose, values, and vision

Arts

- Adult Community Performing Ensembles
- Art Alliance
- Cultural Diversity Dance Classes and Specialty Classes
- Drama classes
- Educational/Performing Ensembles for Youth
- Entertainment co-sponsorship collaborations
- Greensboro Playwrights Forum
- Greensboro Children's Theater
- Livestock Players Musical Theater
- OPUS and MUSEP Concert Series
- Performing Opportunities
- Spring Dance Review
- Traditional, Suzuki & Kindermusik Music Instructions
- Youth/Teen and Adults Dance Programs

Athletics

- Adult Sport
- Bitty Ball/ T-Ball
- Cheerleading
- Co-op Athletics Sporting Programming
- Drop-in Field Use
- Field Rentals
- "Over 45" Softball
- PAYS & NYSCA Program
- Pool Usage by Outside Organizations
- Swimming Classes
- Swimming Pools/Public Swimming
- Water Aerobics for Seniors and Adults
- Youth Sports (Baseball, Football, Soccer)

Beautification

- Adopt-A-Park
- Arbor Day Programs
- Bicentennial Garden
- Bicentennial Garden "Parisian Promenade"
- Bog Garden "Bayou Bash"
- Bog Garden (General)
- Business Landscape Awards Program
- City Beautiful / Greensboro Beautiful Administrative Programs
- Clean Campus Program
- Clean Community Forum
- Community Tree Planting & Reforestation Projects "Neighborwoods"
- David Caldwell Historic Park
- Gateway Garden

- Greensboro Arboretum
- Greensboro Arboretum "Art in the Arboretum"
- Greensboro Beautiful Inc.
- Greensboro Farmers' Curb Market
- Horticulture Education Programs
- Landscaping Projects
- Litter Cleanups (2); Great American Cleanup and Big Sweep Waterway Cleanup
- Litter Index
- Memorial/ Honor Tree Program

Bur-Mil Park

- Day Camps Spring and Summer
- Environmental Education Classes
- Family Aquatic Center
- Golf Program Course & Driving Range
- Loan A Rod Program
- Precision Golf
- Swim Lessons
- Tennis Lesson
- Triad Youth Golf Foundation Youth Golf Program
- Wildlife Education Center

Caldcleugh Multicultural Arts Center

Adult Classes

- Adult Spanish Classes
- African Drumming Circle
- Beginning and Intermediate Sewing classes
- Tai-Chi and Self Defense classes for Adults and Seniors

Children's Classes and Programs

- African Drumming
- After-school Arts and Arts Fun Fests
- Summer Arts Camp
- Tai-Chi and Self Defense Classes For Children

Facility Rental and Usage

Special Events

- Caldcleugh Annual Kwanzaa Celebration
- National Night-Out

Gillespie

- City Industrial League
- Free Lesson Fridays
- Gillespie Invitational
- Parent/Child Golf Tournament

- Regular Play
- TYGR PAWS Junior Golf Clinic
- USA/PGA TOUR JR. CLINICS

Greensboro Youth Council

- Artistry Awards
- Ghoulash! Halloween Festival
- Greensboro Youth Council
- GYC Carnival
- High IQ Bowl
- Santa's Workshop
- Sexual Attitudes
- SLRP (Summer Library Reading Program)
- Youth Citizens Police Academy & Youth Citizens Fire Academy
- Youth Leadership Greensboro

Lakes and Trails

- Annual Haunted Trail
- Annual Flying Frog Adventure Race
- Animals
- Animals interpretive hikes
- Beginner Outdoor Skills Camp
- Edible and Medicinal Plants of the Piedmont
- Environmental Fair
- Fishing
- Fishing Opportunities
- Fossils
- Hunter Safety Program
- Hydrological Cycle
- Insects
- Lake Ecology
- National Fishing Week
- National Trail Day
- Native American Culture
- Orienteering
- Plant Identification
- Project Hug-A-Tree and Survive
- Rocks & Minerals, Plants
- Rowboat, kayak, canoe, and sailboat rentals
- Snakes
- Soils
- Taxidermy
- Tracking

Mainstream Resources

- Arts for All
- Baseball Game Outing
- Bingo Parties
- Bowling
- College Basketball Outing
- Cookouts
- Cultural Outings
- Day Trips
- Dinning Outing
- GTCC After School Program
- Movie Outings
- Seasonal Dances
- Shopping Outings
- Summer Day Camp Camp Joy
- VI Stretch -Physically Disabled /Chair Exercise Class
- Walking to Wellness
- Water Exercise/Therapy
- W/C Exercise class

Regional Parks

Barber Park

Frisbee Golf

Country Park

- Bark Park
- Battle Re-enactment
- Car Show
- Carolina Cup
- Children's Playgrounds
- Fishing
- GNAA Pow wow
- Gobbler
- Heartwalk
- Light the Night
- Pedal Boats
- Rotary Ride
- Veterans Memorial
- Wild Turkey Fest

Hagan Stone

- Camp Joy Swimming Pool
- Camping
- Classes
- Community Fishing Program
- Cross Country Courses
- Envorinmental Education

- Recreation Opportunities (Boats, canoes, pedal boats, mini-golf, swimming, trails, lakes and open areas)
- Rental Services (Camp Joy Activity Center, Chapel and Camp Joy Pool)

Hester Park

- Community Fishing Program
- Exercies & Fitness trails
- Recreational Opportunities- rentals

Tannenbaum Historical Park

- Batlle of Guilford Courthouse Anniversary Commemoration
- Explore History Programs
- Guided Tours
- July 4th Declaration of Independence Celebration

Seniors

- AHOY (Adding Health to Our Years)
- Dances
- Greater Greensboro Senior Games and Silver Arts
- Kung Fu Classes
- Line Dancing Classes
- Ping Pong Club
- Seasonal/ Special Events Fall Harvest, Soup & Potato Bar
- Senior League Series (FYI)
- Senior Swim
- Seniors Ambassadors Choral Group
- Seniors Bowling League
- Seniors Hiking Club
- SMAC (Senior Making Activities Count)
- Smith Senior Center Fitness Room
- Social Club for Ballroom Dancing
- Square Dancing
- Water Aerobics Classes

Shelter Reservations

Regional Parks Shelter Reservations

Sportsplex

- Annual Back to School Open House Celebration
- Badminton Adult Open Play
- Basketball Adult Leagues
- Basketball Youth Leagues
- Basketball Youth Clinics
- Basketball -Youth Summer Camps
- Basketball Youth Holiday Camps
- Basketball Individual Training

- Basketball Hispanic Leagues
- Basketball Youth Travel Teams
- Basketball Court Rentals
- Basketball Drop In Open Play
- Basketball Youth Tournaments
- Basketball Adult Tournaments
- Birthday Parties
- Cheerleading Youth Classes
- Cheerleading Youth Competitions
- Conference Room Rentals
- Corporate Cup
- Corporate Meetings
- Daycare Outings
- Dodge Ball Youth Leagues
- Dodge Ball Adult Leagues
- Facility Rental Special Event
- · Facility Rental Team Practice
- Football Skills Camps
- Football Combines
- Golf Skills Clinics
- Golf Individual Lessons
- High School Dance
- High School Graduation Party
- Inline Roller Hockey -Youth Leagues
- Inline Roller Hockey Adult Leagues
- Inline Roller Hockey High School Leagues
- Inline Roller Hockey Youth Summer Camps
- Inline Roller Hockey Holiday Camps
- Inline Roller Hockey Youth Clinics
- Inline Roller Hockey Youth Tournaments
- Inline Roller Hockey Adult Tournaments
- Inline Roller Hockey Travel Team Practices
- Inline Roller Hockey Rink Rentals
- Inline Roller Hockey Drop In Open Play
- Personal Training Youth Clases
- Personal Training Adult Classes
- Personal Training Individual Training
- Power, Speed, & Agility Training Youth Classes
- Power, Speed, & Agility Training Individual Classes
- Power, Speed & Agility Training Adult Classes
- Soccer Player Development Program
- Soccer Skills Clinics
- Soccer Adult Leagues
- Soccer Youth Leagues

- Soccer Soccer Tots Program
- Soccer Soccer Touch Program
- Soccer Individual Training
- Soccer Tournaments
- Soccer Field Rentals
- Soccer Drop In Open Play
- Soccer Holiday Camps
- Soccer Summer Camps
- Tennis Individual Lessons
- Tennis Skills Clinics
- Volleyball Adult Coed 4's League
- Volleyball Adult Coed, Men's & Women's 6's Leagues
- Volleyball Youth 6's Leagues
- Volleyball High School 6's Leagues
- Volleyball Holiday Camps
- Volleyball Skills Clinics
- Volleyball Summer Camps
- Volleyball Junior Olympics Team Practices
- Volleyball USAV Adult Team Practices
- Volleyball Tournaments
- Volleyball Court Rentals
- Volleyball Drop In Open Play
- Volleyball Coaches Clinics
- Volleyball Referee Clinics
- Volleyball Scorekeepers's Clinics
- Volleyball Individual Training
- Volleyball Dig 4 Kids Fundraising Clinic
- Volunteers Junior Olympics Coaches
- Volunteers Basketball Travel Team Coaches
- Weight Training Individual

Youth First

- Acting Classes
- Basketball Team
- Boo Bash
- Chess Club
- Football Camp
- Girls Inc
- Guilford Teen Advocacy Consortium
- Halloween Pumpkin Carving and Candy Hunt
- Get in the Know
- Hope Project
- Mother's Day Essay
- Photo Voice

- Pool Pals
- Student Improvement Award
- Summer Fun Day
- Summer Playground Program
- Sweetheart Dance
- Talent Show Try-outs
- Teen Advisory Board
- Teen Grantmaking Council
- Teen Multicultural Health Fair
- Teen Summer Camp
- Teen Super Bowl Party
- Y-Teens: A Healthy Start
- Tiny Tots Easter Candy Hunt and Egg Decorating
- Youth First Teen Summit

Recreation Centers

All Centers

- After School Program
- Summer Day Camp
- Youth Basketball
- Youth Football

Brown Center

- Aerobics
- Dog Obedience Classes
- Karate
- Mocha Moms
- Open Gym

Craft Center

- Community Goodwill Club
- Continuing After Spinal Trauma
- Craft Friendly Senior Group
- ESOL Program
- Family Fun Night
- Parents Night Out

Glenwood Center

- "Little Kicks" Indoor Soccer
- Creative Sports & Fun Fitness
- Chinese Association
- Delta H Fencers Club
- Dixie Derbies Square Dancers
- Fencing Class
- Filipino-American Club of the Triad
- Focus Group
- Glenwood Neighborhood Association

- Gold Diggers Stock Club
- Success Parent Support Group
- Taekwondo Class
- Triad Western Dancers
- Youth Basketball Camp
- Youth Football Camp

Leonard Center

- Badminton
- Bead Society
- Boy Scouts
- Bridge
- Judo
- Karate
- Kiwanis
- Mothers & More
- Laleche League
- Piedmont Triad Woodturners
- Triad Outdoor Photography

Lewis Center

- AARP
- Belly Dancing
- Carolina Dog Training
- Carolina Ladybugs
- Clogging
- Coin Club
- Greensboro Rose Society
- Lewis Center Football Camp
- Martial Arts
- Nat Greene Fly Fishers
- Open Table Tennis
- Scottish Country Dancing
- Tangle Foot Square Dancing

Lindley Center

- Animal Rescue/Foster Care
- ARC of Greensboro Self Advocacy Group
- Book Buddies
- Breakfast With Santa
- Carolina Kennel Club
- Creative Movement
- Greensboro Stamp Club
- GTCC Knitting Class
- Halloween Carnival
- Karate
- Lindley Lock-ins

- Monet for Minis
- Pilates
- Swinging Stars Square Dance
- Taking Off the Pounds Society (T.O.P.S.)
- The Mentor Network
- Tiny Tots Basketball
- Tiny Tots Flag Football
- Tiny Tots Soccer
- Toastmasters
- Tot Time
- Triad Golden Retriever Rescue
- Wednesday Walkers

Peeler Center

- Concerned Citizens of Northeast Greensboro
- Open Gym
- Residents of Woodmere Park

Trotter Center

- Step Aerobics
- Women's Self Defense

Warnersville Center

- Computer Program
- Craft
- Fitness
- Girl Scouts
- Karate Dojo
- SAT Prep Program
- Summer Lunch Program
- Terrell Street Community Watch
- Warnersville Advisory Council
- Youth Fitness Program
- Youth Football Skills Clinic

Windsor Center

- Karate
- Kickboxing Aerobics
- Windsor Center Drill Team
- Windsors' No-Limit Dancers
- Young Life

Greensboro Parks and Recreation 2005-2006 Budget

Year-End Report

Type of Expense

 Personal Services
 11,125,703

 Employee Benefits
 3,648,369

 Maintenance & Opr.
 7,755,756

 Capital
 112,307

 Total
 22,642,135



- - - - Division Summary - - - -

| <u>Division</u> | Direct Cost | Debt Service | Indirect P&R Cost | Indirect Org. Cost | Total Cost | Revenue | Recovery |
|-------------------------------|-------------|--------------|-------------------|--------------------|------------|-----------|----------|
| Administration | 1,979,718 | 14,041 | - | 187,449 | 2,181,208 | 48,660 | 2.23% |
| Gillespie | 549,479 | | 48,044 | 52,027 | 649,550 | 212,625 | 32.73% |
| Sportsplex | 1,037,332 | 487,629 | 90,699 | 98,220 | 1,713,880 | 591,507 | 34.51% |
| City Arts | 876,736 | | 76,658 | 83,014 | 1,036,407 | 111,119 | 10.72% |
| Programs & Community Services | 942,062 | | 82,369 | 89,199 | 1,113,630 | 92,483 | 8.30% |
| Community Centers | 2,516,470 | 1,077,283 | 220,028 | 238,272 | 4,052,052 | 532,312 | 13.14% |
| Pools | 558,874 | | 48,865 | 52,917 | 660,656 | 72,253 | 10.94% |
| Memorial Stadium | 338,441 | | 29,592 | 32,045 | 400,078 | 22,449 | 5.61% |
| Hagan-Stone Park | 434,667 | | 38,005 | 41,156 | 513,829 | 99,805 | 19.42% |
| Hester Park | 332,098 | | 29,037 | 31,445 | 392,580 | 12,340 | 3.14% |
| Country Park | 371,710 | | 32,501 | 35,195 | 439,406 | 30,052 | 6.84% |
| Jaycee Park | 186,308 | | 16,290 | 17,641 | 220,238 | 0 | 0.00% |
| Athletics | 865,971 | | 75,716 | 81,994 | 1,023,682 | 211,491 | 20.66% |
| Regional Parks Administration | 18,226 | | 1,594 | 1,726 | 21,545 | 3,898 | 18.09% |
| Bur-Mil Park | 895,090 | | 78,262 | 84,751 | 1,058,104 | 972,355 | 91.90% |
| City Lakes & Trails | 803,249 | 27,743 | 70,232 | 76,056 | 977,280 | 176,597 | 18.07% |
| Barber Park | 439,634 | 501,835 | 38,439 | 41,627 | 1,021,535 | 61,086 | 5.98% |
| Park Equipment Maintenance | 267,774 | | 23,413 | 25,354 | 316,541 | 0 | 0.00% |
| Maintenance & Development | 4,855,998 | 218,614 | 424,585 | 459,789 | 5,958,986 | 131,439 | 2.21% |
| Landscape Maintenance | 2,223,585 | 169,528 | 194,419 | 210,540 | 2,798,072 | 70,325 | 2.51% |
| Tannenbaum Park | 277,431 | | 24,257 | 26,269 | 327,957 | 351 | 0.11% |
| Carolyn Allen Park | 402,206 | 235,433 | 35,167 | 38,083 | 710,889 | 97,869 | 13.77% |
| Price Park | 5,464 | | 478 | 517 | 6,459 | 0 | 0.00% |
| Bryan Park at Guilford County | 900 | | 79 | 85 | 1,064 | 4,500 | 422.97% |
| Bryan Park Golf & BEC | 280,126 | 35,762 | 24,493 | 26,524 | 366,905 | 47,781 | 13.02% |
| Bryan Park Operations | 567,902 | | 49,655 | 53,772 | 671,328 | 31,551 | 4.70% |
| | 22,027,451 | 2,767,868 | 1,752,876 | 2,085,666 | 28,633,861 | 3,634,848 | 12.69% |
| Enterprise Funds | | | | | | | |
| Cemetery Operations | 614,684 | | 53,745 | 58,201 | 726,630 | 386,511 | 53.19% |
| Total | 22,642,135 | 2,767,868 | 1,806,621 | 2,143,867 | 29,360,491 | 4,021,359 | 13.70% |

Program Evaluation Instructions

During the Accreditation process, the method for program evaluations has been updated. There are two forms that are to be used to evaluate programs on a consistent basis.

STAFF EVALUATION:

- **Purpose:** to reviews the program's overall effectiveness and operating procedures including areas which need improvement and those that are currently successful.
- When: Beginning January 3, 2006, programmers will complete a staff evaluation form for each program on a two year cycle or more often as needed depending on the nature of the program.
- **How:** The form is available on-line in the P&R shared folders in the programs folder under program evaluations. Blank hard copies of the form can also be used.
- Where it goes: This evaluation should be completed, saved to your computer, and then emailed to your supervisor, your division head and Heather Ulrich.

PARTICIPANT EVALUATION:

- **Purpose:** to utilize participant feedback to improve programs and to ensure that the program meets its intended objectives
- When: Beginning January 3, 2006, programmers will ask participants to complete the form at the end of each program cycle. The data is compiled for future review. Participant summative evaluations are analyzed every two years or more often as needed. Please feel free to add program specific questions to the participant evaluation to better assess your program.
- **How:** The form is available on-line in the P&R shared folders in the programs folder under program evaluations. Blank hard copies of the form can also be used.
- Where it goes: Currently the information should be tabulated, saved to your computer, and then emailed to your supervisor, your division head and Heather Ulrich.

Program Evaluation Instructions

During the Accreditation process, the method for program evaluations has been updated. There are two forms that are to be used to evaluate programs on a consistent basis.

STAFF EVALUATION:

- **Purpose:** to reviews the program's overall effectiveness and operating procedures including areas which need improvement and those that are currently successful.
- When: Beginning January 3, 2006, programmers will complete a staff evaluation form for each program on a two year cycle or more often as needed depending on the nature of the program.
- **How:** The form is available on-line in the P&R shared folders in the programs folder under program evaluations. Blank hard copies of the form can also be used.
- Where it goes: This evaluation should be completed, saved to your computer, and then emailed to your supervisor, your division head and Heather Ulrich.

PARTICIPANT EVALUATION:

- **Purpose:** to utilize participant feedback to improve programs and to ensure that the program meets its intended objectives
- When: Beginning January 3, 2006, programmers will ask participants to complete the form at the end of each program cycle. The data is compiled for future review. Participant summative evaluations are analyzed every two years or more often as needed. Please feel free to add program specific questions to the participant evaluation to better assess your program.
- **How:** The form is available on-line in the P&R shared folders in the programs folder under program evaluations. Blank hard copies of the form can also be used.
- Where it goes: Currently the information should be tabulated, saved to your computer, and then emailed to your supervisor, your division head and Heather Ulrich.

Program Evaluation Instructions

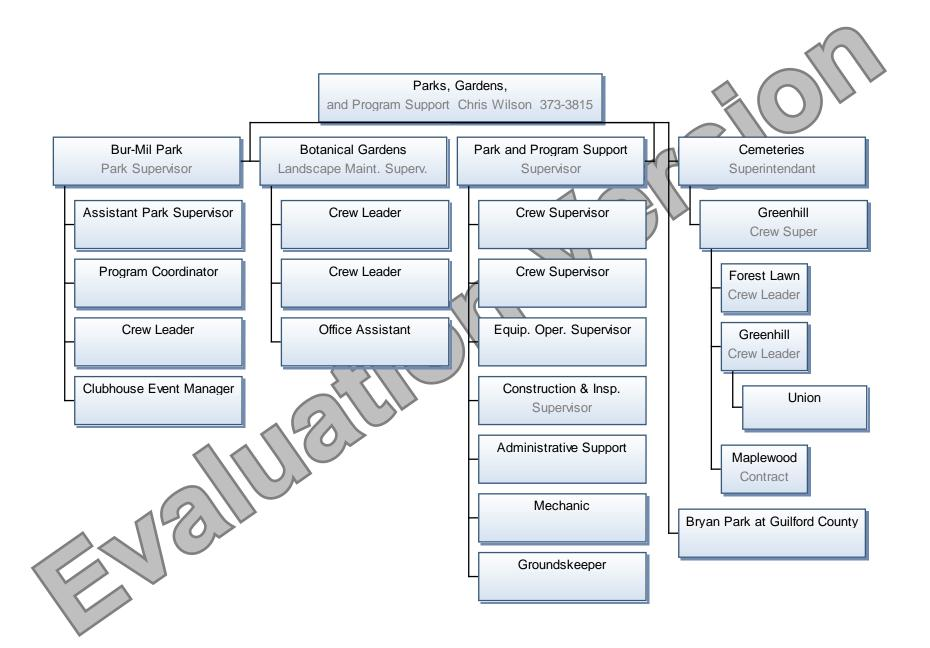
During the Accreditation process, the method for program evaluations has been updated. There are two forms that are to be used to evaluate programs on a consistent basis.


STAFF EVALUATION:


- **Purpose:** to reviews the program's overall effectiveness and operating procedures including areas which need improvement and those that are currently successful.
- When: Beginning January 3, 2006, programmers will complete a staff evaluation form for each program on a two year cycle or more often as needed depending on the nature of the program.
- **How:** The form is available on-line in the P&R shared folders in the programs folder under program evaluations. Blank hard copies of the form can also be used.
- Where it goes: This evaluation should be completed, saved to your computer, and then emailed to your supervisor, your division head and Heather Ulrich.


PARTICIPANT EVALUATION:

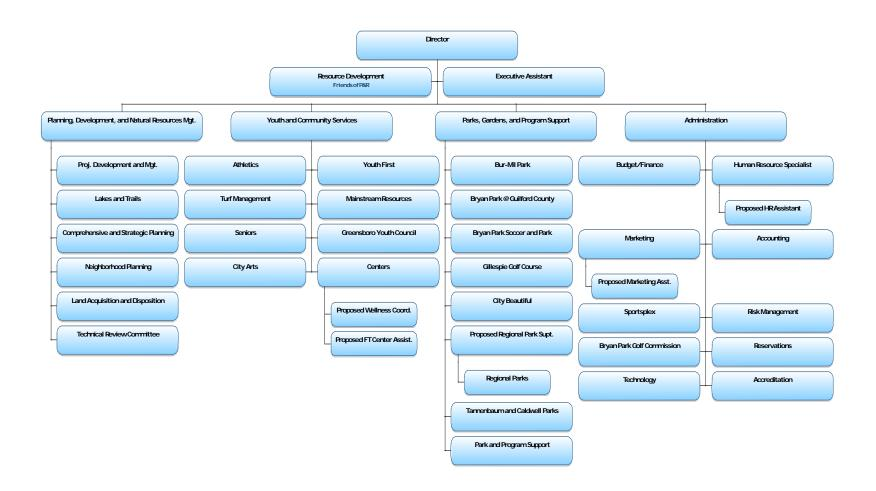
- **Purpose:** to utilize participant feedback to improve programs and to ensure that the program meets its intended objectives
- When: Beginning January 3, 2006, programmers will ask participants to complete the form at the end of each program cycle. The data is compiled for future review. Participant summative evaluations are analyzed every two years or more often as needed. Please feel free to add program specific questions to the participant evaluation to better assess your program.
- **How:** The form is available on-line in the P&R shared folders in the programs folder under program evaluations. Blank hard copies of the form can also be used.
- Where it goes: Currently the information should be tabulated, saved to your computer, and then emailed to your supervisor, your division head and Heather Ulrich.











Department Director

Division 1
Administrative Services

Saftey
Resource Development
Marketing
Accreditation
Human Resources

Accounts

Budget & Finance

Division 2 Athletics

Recreation Centers Sportsplex Athletic Programs Golf Courses Division 3
Planning/Project Development

Long Range Planning
Project Development
Design
Project Management
Construction
Trails Planning and Development
Playgrounds
Maintenance and Equipment

Division 4
Recreational Services

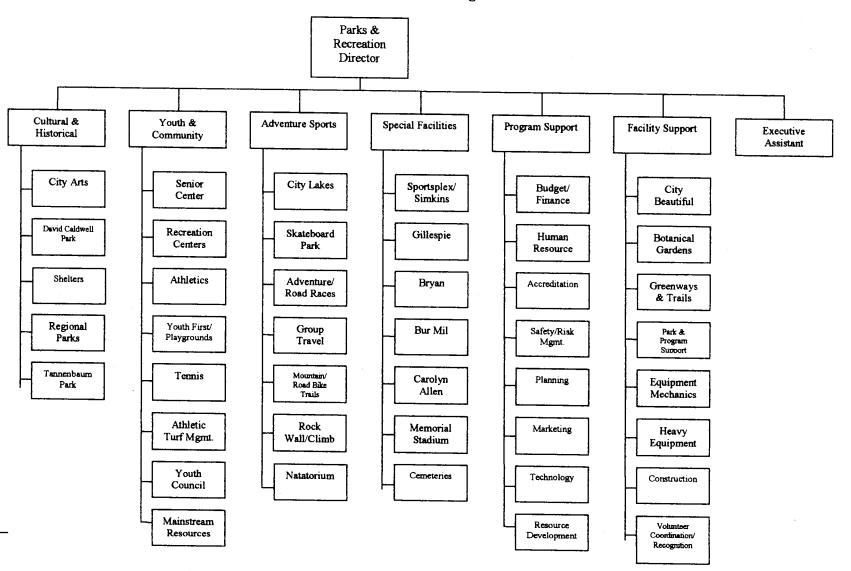
City Arts
Cultural Programs
Museums (tannenbaum)
Youth Programs & GYC
Senior Centers
Travel Programs

Division 5
Parks & Gardens

City Beautiful
Botanical Gardens
Regional Parks
Community Parks
Neighborhood Parks
Pocket Parks
Cemeteries
Bryan Park at Guilford County
Lakes

This seems like a logical way to consider structuring. Please feel free to call to discuss

Recommended Org Chart



Parks & Recreation Study 2006 City of Greensboro, NC

Please insert the name of your local government in all of the blue spaces.

| | | Greensboro |
|--|---|----------------|
| Population | | 238,440 (2005) |
| FY 2006/2007 Adopted General Fund Budget | | \$223,376,447 |
| FY 2006/2007 Parks & Rec Adopted Budget | | \$22,052,614 |
| Total Number of FTE | | 3,056.723 |
| Total Number of P&R FTE | | 296.360 |
| Number of P&R Programs Offered | | 385 |
| Please list the number of deve park and recreation land acrea government. | • | |
| Developed P&R Land Acreage Owned | | 4001.0 Acres |
| Undeveloped P&R Land Acreage Owned | | 248.0 Acres |
| Total P&R Land Acreage Owned | | 4249 Acres |
| Drainage way & Open Space dedicated to the local government during the development process | | 1295 Acres |

Terminology

Parks & Recreation- Refers to leisure opportunities obtained through the preservation of open space, park settings, recreational facilities, and programs designed for citizens. The benefits of leisure services are especially designed to meet the physical, mental, cultural, and social needs of

For each of the Park Areas listed, please give the number owned by the local government and average acreage.

DEFINITIONS:

Regional Parks= servicing several communities or multicounty region

Municipal/ County Park= serving one municipality or one county

Community Park= servicing an identifiable group of neighborhoods

Neighborhood Park= servicing several small clusters of residential areas

Mini-Park= servicing a limited number of streets in a neighborhood

Passive Downtown Mall Park= servicing a downtown mall area

| Park Area | Number Owned | Total Acreage | |
|------------------------|--------------|---------------|------------|
| | Greensboro | | Greensboro |
| Regional Park | 5 | 5 | 833 |
| Municipal/ County Park | 1* | : | 277 |
| Community Parks | 22 | 2 | 615 |
| Neighborhood Parks | 45 | | 464 |
| Mini-Parks | 35 | | 77 |
| Passive Downtown Mall | | | |
| Parks | | | 0 |

^{*} County owned/ City Managed

| School Parks | Number Owned | | Number Owned by S | chool, Leased to P&R |
|--------------|--------------|------------|-------------------|----------------------|
| | | | | |
| | | | | |
| | | Greensboro | | Greensboro |
| School Parks | | 0 | | 16* |

* school/ park joint use agreement

Facilities

For each of the following types of facilities listed below, please provide the number owned by the local government and operated by Parks & Recreation. Some facilities may need to be seperated into several categories- Indoor Facilities, Outdoor Facilities, Cultural Facilities, Fields/Courts, Golf Courses, Aquatic Resources, Overnight Resources, Contracted Operations

DEFINITIONS:

Indoor Facility Types- these include- aerobic studios, equestrian centers, in-line hockey rinks, recreation/community centers with gymnasiums and without, senior citizens centers, indoor tracks, permanent climbing walls, weight rooms, etc.

Outdoor Facility Types- these include- concession stands, equestrian areas, ice skating rinks, picnic shelters, playground/totlots, permanent climbing walls, rope courses, in-line hockey rinks, skateboard parks, outdoor tracks, dog parks, etc.

Cultural Facility Types- these include- amphitheaters, art centers, auditoriums, historic or cultural centers (indoor or outdoor), stage areas, zoological areas, etc.

Field/ Courts- these include- single-use fields (basketball, baseball, volleyball, etc), multi-use fields, indoor/ outdoor recreation courts, etc.

Golf Courses- these include driving ranges, miniature courses, 9-hole, 18-hole, etc.

Trail/Greenway Type- these include the mileage for both paved and unpaved trails, greenways, designated water trails for canoes, etc.

Aquatic Resources- these include- spraygrounds, pools (indoor and outdoor), waterslides, wave pools, boat launching facilities, canoe access, fishing piers, dry storage units, beach access, boat slips, beaches, etc.

Overnight Resources- these include- cabins, camp sites (group and primitive), RV/Trailer Campsites with and w/out hookups, etc.

Contracted Operations- these include facilities that the local government owns but are managed or operated through a contractual or partnership agreement

| Indoor Facility Type | Number Owned |
|------------------------------------|--------------|
| | Greensboro |
| Aerobic Studios | |
| Equestrian Centers | |
| In-Line Hockey Rinks | |
| Recreation Centers w/Gymnasiums | 1: |
| Gymnasiums | |
| Senior Citizens Centers | |
| Walking, Jogging or Running | |
| Tracks | |
| Climbing Walls (permanent) | |
| Weight Rooms | |

| Others: Please List | |
|---------------------|--|

| Outdoor Facility Type | Number | Owned |
|-----------------------------|--------|------------|
| | | Greensboro |
| Concession Stands | | 20 |
| Disc/Frisbee Golf Courses | | 1 |
| Equestrian Areas | | 0 |
| Ice Skating Rinks | | 1 |
| Picnic Shelters | | 40 |
| Playgrounds/ Totlots | | 100 |
| Rope Courses | | 0 |
| Climbing Walls (permanent) | | 0 |
| In-Line Hockey Rink | | 0 |
| Walking, Jogging or Running | | |
| Tracks | | 0 |
| Skateboard Parks | | 0 |
| Dog Parks | | 1 |
| Others: Please List | | |

| Cultural Facility Type | Number Owned | |
|------------------------------|--------------|------------|
| | | Greensboro |
| Amphitheaters | | 1 |
| Arts Centers | | 1 |
| Auditoriums | | 0 |
| Historic or Cultural Centers | | |
| (indoor) | | 3 |
| Historic or Cultural Centers | | |
| (outdoor) | | 2 |
| Libraries | | 0 |

| Museums | 0 |
|---------------------|---|
| Stage Areas | 2 |
| Zoological Areas | 0 |
| Others: Please List | |

| Field/ Court Type | Number Owned | |
|------------------------------|--------------|--|
| | Greensboro | |
| Single-Use Fields & Courts | | |
| Baseball/ Softball Fields | 62 | |
| Basketball Courts (indoor) | 24 | |
| Basketball Courts (outdoor) | 22 | |
| Bocci | 2 | |
| Football Fields | 6 | |
| Handball/ Racquetball Courts | | |
| (indoor) | 0 | |
| Handball (outdoor) | 0 | |
| Horseshoe Courts | 33 | |
| Sand Volleyball Courts | 5 | |
| Shuffleboard Courts (indoor) | 0 | |
| (outdoor) | 3 | |
| Soccer Fields (indoor) | 3 | |
| Soccer Fields (outdoor) | 28 | |
| Tennis Courts (indoor) | 8 | |
| Tennis Courts (outdoor) | 104 | |
| Multi-Use Fields & Courts | | |
| Multi-Purpose Fields | 78 | |
| Indoor Multiple Recreation | | |
| Courts | 131 | |
| Outdoor Multiple Recreation | | |
| Courts | 178 | |

| Others: Please List | |
|---------------------|--|
| | |

| Golf Courses | Number Owned | |
|----------------|--------------|------------|
| | | Greensboro |
| Driving Ranges | | 3 |
| Courses | | 3 |

| Trails/Greenways | Number Owned | |
|-------------------------|--------------|--|
| | Greensboro | |
| Trail/Greenway in miles | 75.74 miles | |

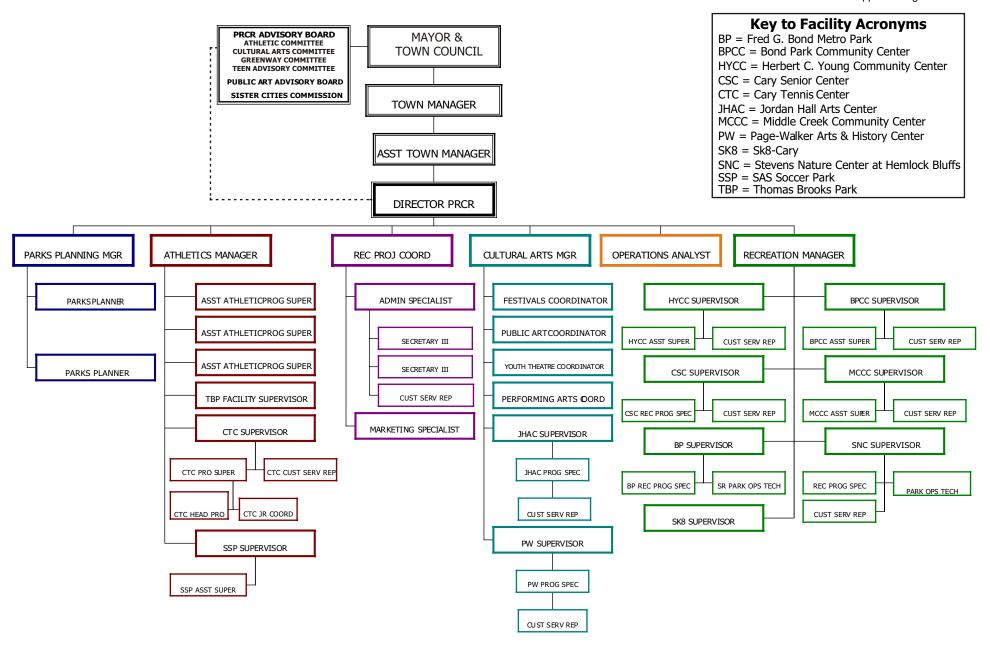
| Aquatic Resources | Number Owned | |
|---------------------------|--------------|--|
| | Greensboro | |
| Spraygrounds | 0 | |
| Swimming Pools (indoor) | 2 | |
| Swimming Pools (outdoor) | 5 | |
| Therapy Pools | 0 | |
| Waterslides | 0 | |
| Wading/Kid Pools | 0 | |
| Wave Pools | 0 | |
| Boat Launching Facilities | 5 | |
| Canoe Access | 3 | |
| Fishing Piers | 9 | |
| Open Boat Slips | 0 | |
| Covered Boats Slips | 0 | |
| Dry Storage Units | 42 | |
| Mooring Buoys | 0 | |
| Beach Access Facilities | 0 | |
| Others: Please List | | |

| Overnight Resources | Number Owned | |
|---------------------|--------------|------------|
| | | Greensboro |
| Cabins | | 0 |
| Campsites | | 88 |

| Contracted Operations | Number Owned | |
|------------------------------|--------------------------|--|
| | Greensboro | |
| | Golf Course (2), Golf | |
| | Course Practice Facility | |
| Please List: | (1), Ice Rink (1) | |

CARY PARKS, RECREATION & CULTURAL RESOURCES ORGANIZATIONAL CHART

Appendix Eight

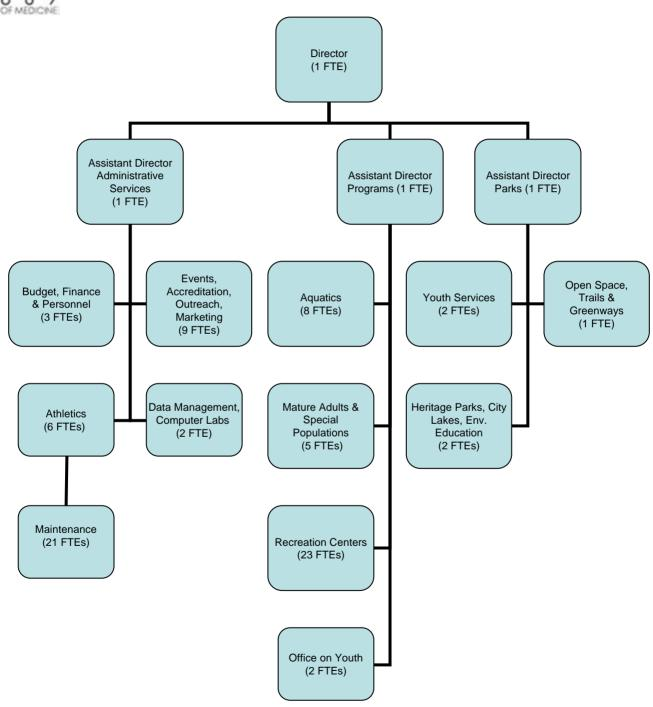




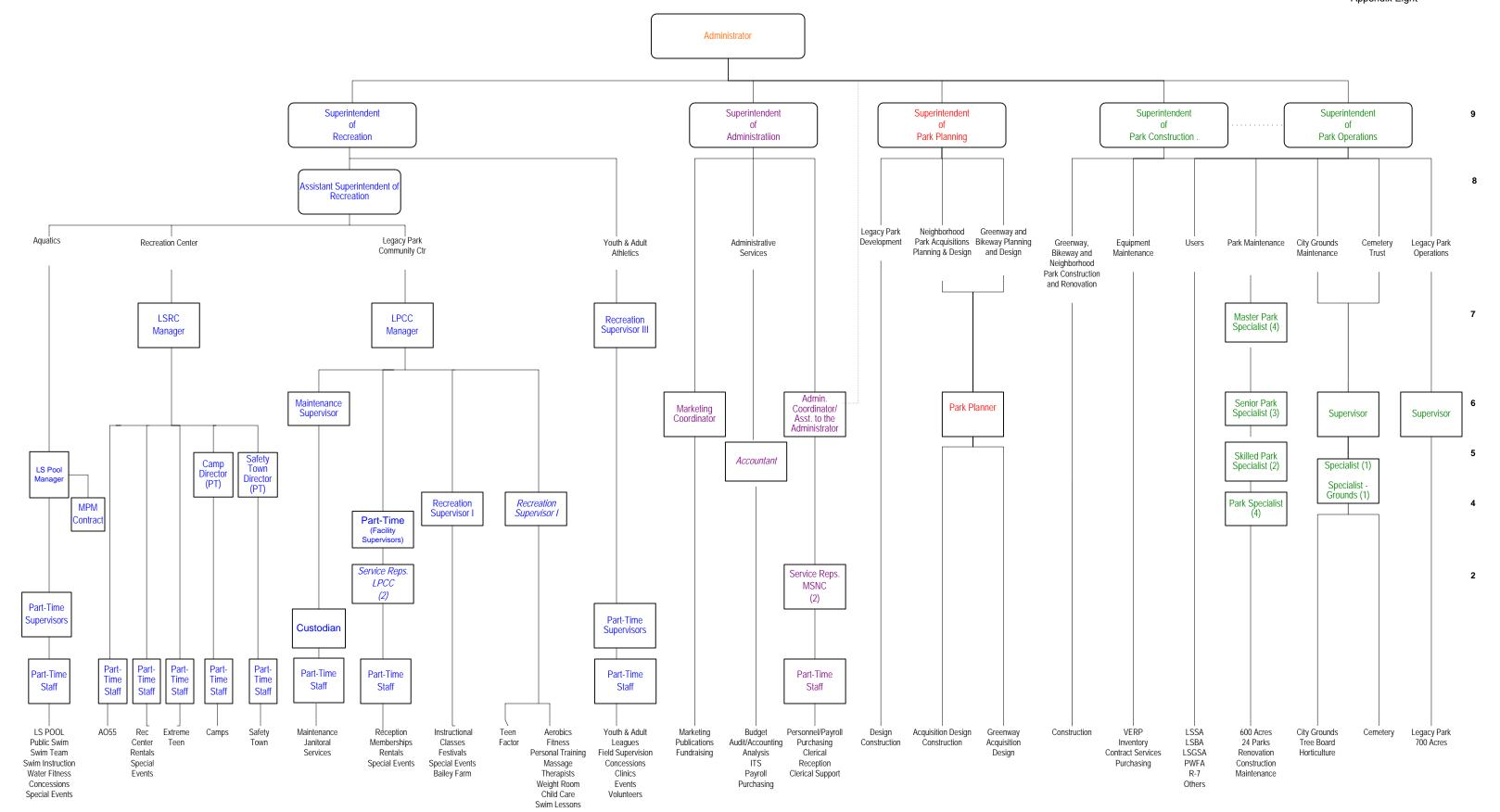


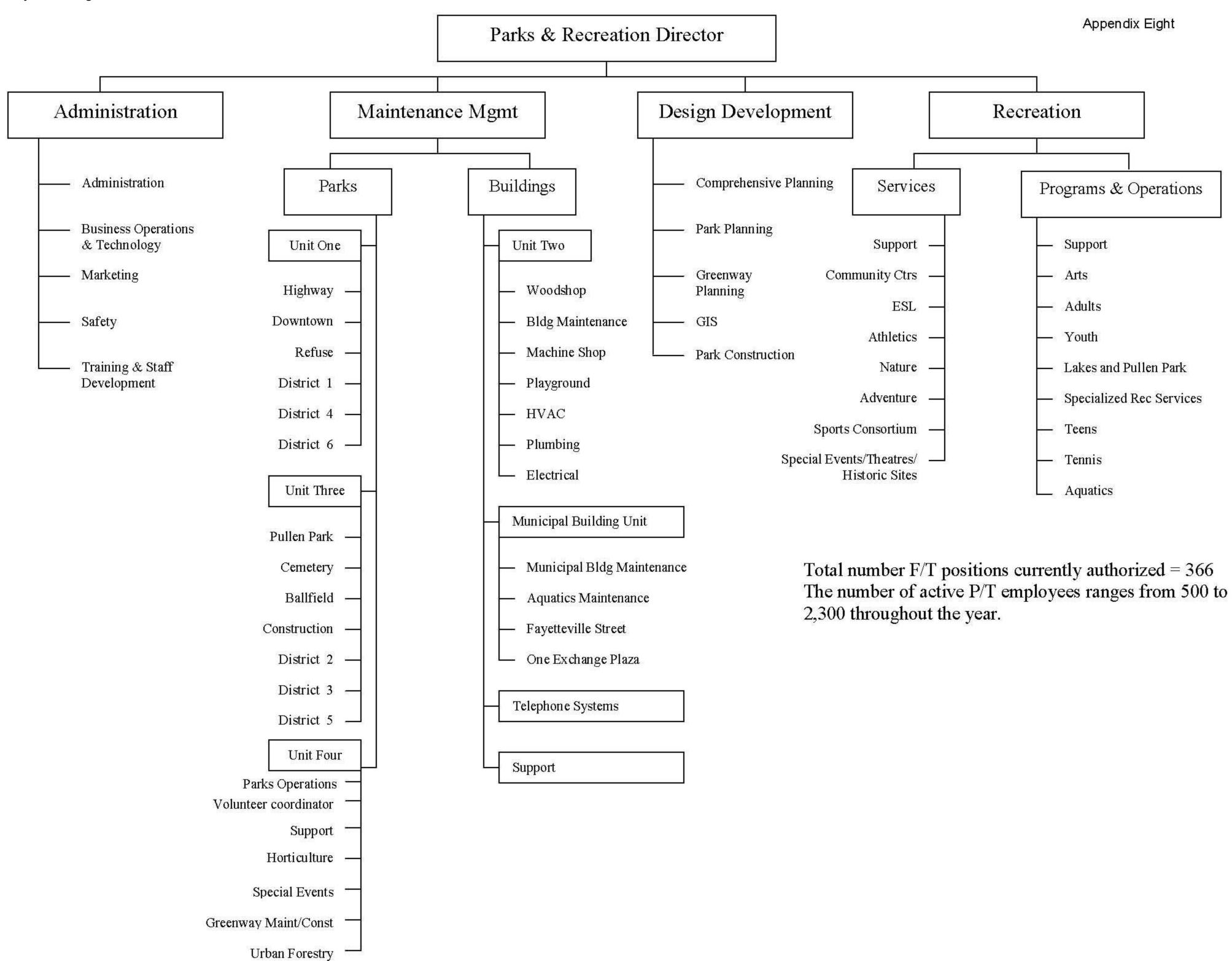
Parks and Recreation

(88 FTEs)

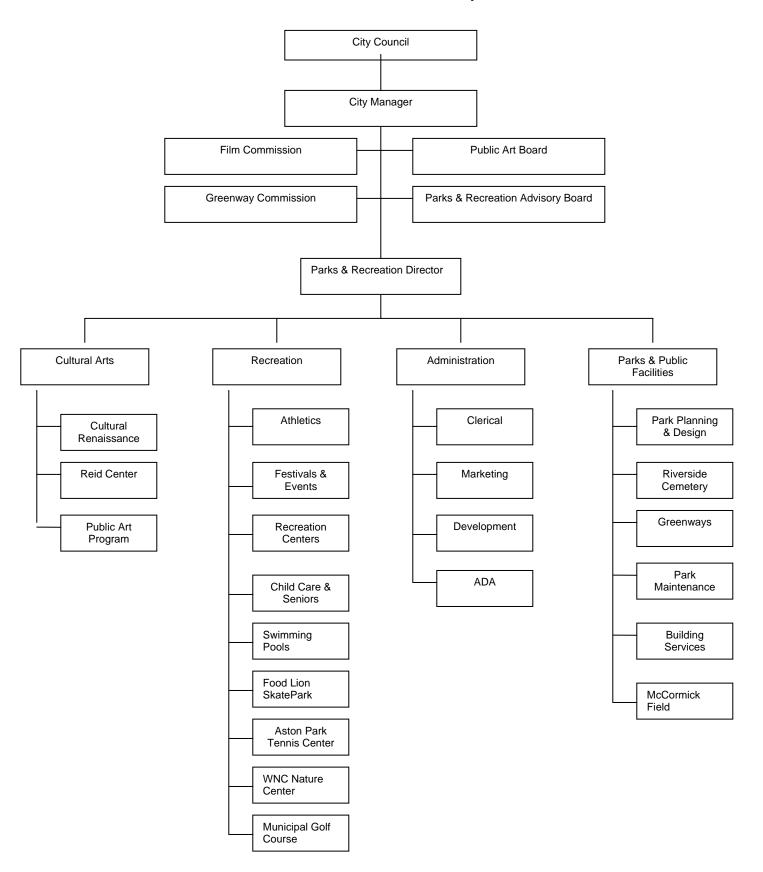


Organizational Chart (Current - May, 2006)

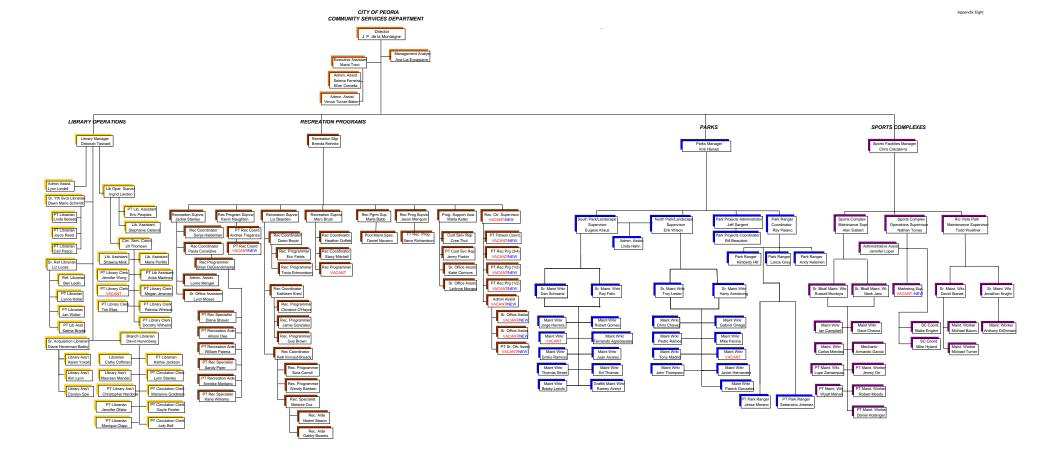


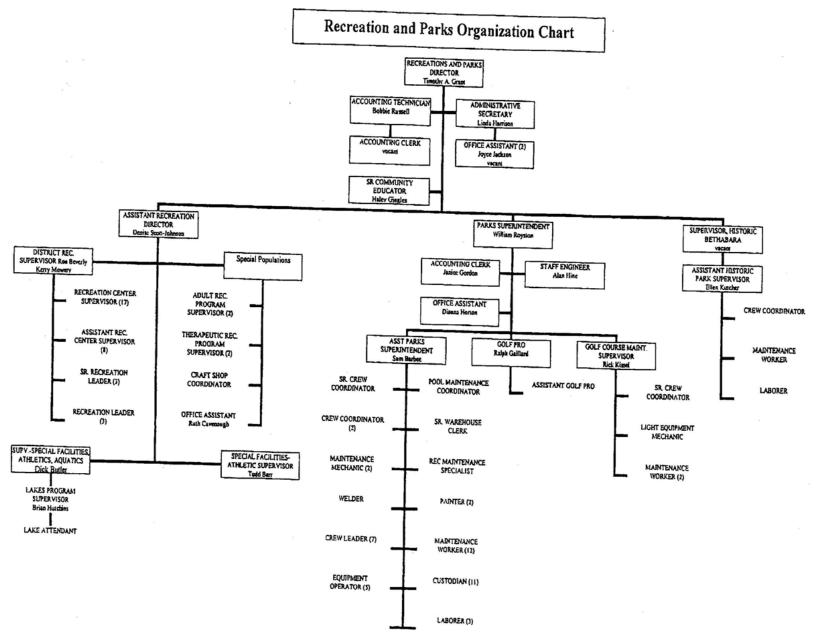


Asheville Parks and Recreation Department FY 06-07



Boise, Idaho





Parks & Recreation Study 2006 City of Greensboro, NC

Please insert the name of your local government in all of the blue spaces.

| | Cary | Durham | Asheville | Raleigh | Saint Paul | City of Lee's Summit | Peoria Arizona | Greensboro | Winston-Salem | Boise |
|---|---|---------------------|-------------------|----------------------------------|------------------|-------------------------|----------------|----------------|----------------|---------------|
| D1-4: | | | | | | | | | | |
| Population | 15,361 (July 1, 2006) | 210,988 (FY07 Est.) | 70,000 | 335,512 | 300,005 | 85, 000+ | 147,000 | 238,440 (2005) | 195,536 (2005) | 191,667 |
| FY 2006/2007 Adopted General Fund Budget | \$94,941,109 | \$342,608,422 | \$ 116,936,971.00 | \$315,787,516 | \$166,824,455.00 | \$60,991,951 | \$109,816,346 | \$223,376,447 | \$154,897,100 | \$133,607,724 |
| FY 2006/2007 Parks & Rec Adopted Budget | \$8,980,107 | \$7,952,890 | \$10,541,444 | \$34,413,763 | \$23,203,241 | \$5,601,767 | \$21,735,732 | \$22,052,614 | \$9,275,970 | \$16,710,329 |
| P&R Budget as percentage of General Budget | 9.46% | 2.32% | 9.01% | 10.90% | 13.91% | 9.18% | 19.79% | 9.87% | 5.99% | 12.51% |
| Total Number of FTE | 1,095.125 | | 1,082.170 | 2,791.000 | 2600 | 657.77 | 1,146.460 | 3,056.723 | 2,562.050 | 1,144.360 |
| Total Number of P&R FTE | 54.250 | 88.000 | 154.910 | 366.000 | 532 | 38 | 122.860 | 296.360 | 183.400 | 148.830 |
| Number of P&R Programs Offered | 3,268 | approx. 300 | | 1648+ program (8540 sessions) | 2250 | 415 | | 385 | N/A | 362 |
| recreation land acrea | r of developed and und ge owned by the local | | | | | | | | | |
| Developed P&R Land Acreage Owned | 650.6 Acres | 1277 acres | 913 | 4867.87 Acres | 3452 Acres | 511 acres | 474 | 4001.0 Acres | 1,424 Acres | 1287.21 |
| Undeveloped P&R Land Acreage Owned | 1,150.0 Acres | 583 acres | 15 | 2094.13 Acres | 671 Acres | 572 acres | 220 | 248.0 Acres | 2,043 Acres | 533.51 |
| Total P&R Land Acreage Owned | 1,800.6 Acres | 1860 acres | 928 | 8568.39 Acres | 4123 Acres | 1,083 acres | 3155 | 4249 Acres | 3,467 Acres | 3964.85 |
| Drainage way & Open Space dedicated to the local government during the development process | 507.07 Acres | Not available. | 0 | 1873 Acres (Easemen | t) | 0 | 2461 | 1295 Acres | N/A | 2163.79 |

| Park Area | | | | | Number Owned | | | | | |
|--------------------------------|------|--------------|-----------|---------|---------------------|-------------------------|-----------------|----------------------|----------------------|---------|
| | Cary | Durham | Asheville | Raleigh | Saint Paul | City of Lee's Summit | Peoria, Arizona | Greensboro | Winston-Salem | Boise |
| Regional Park | | 1 | 1 | | 5 | 0 | 1 | 5 | 1 | |
| Municipal/ County Park | 1 | 0 | 13 | 8 | 5** | 1 | 1 | 1* | 10*** | |
| Community Parks | 4 | 21 | 24 | 23 | 9 | 13 | 4 | 22 | 20 | |
| Neighborhood Parks | 11 | | 9 | 41 | 82 | 6 | 35 | 45 | 22 | |
| Mini-Parks | 4 | 41 | 5 | 15 | 63 | 1 | 3 | 35 | 4 | |
| Other | | | | | | | | | 21 | |
| Passive Downtown Mall Parks | | 3 | 5 | 1 | 13 | 1 | | 0 | 1 | |
| | 20 |) 66 | 57 | 88 | 172 | 22 | 44 | 107 | 69 | |
| | | | | | ** | *County and State Par | ks | * County owned/ City | y Managed *** Distri | ct Park |
| School Parks | | Number Owned | | | | | | | | |
| | | | | | | CIV. AT. I | | | | |
| | Cary | Durham | Asheville | Raleigh | Saint Paul | City of Lee's Summit | Peoria | Greensboro | Winston-Salem | Boise |
| School Parks | 2 | | | | 5 | | 0 | | | |

| Facilities | | | | | • | | | | | |
|--|-------------------|--------|-----------|---------|--------------|-------------------------|--------|------------|---------------|-------------|
| Indoor Facility Type | | | | | Number Owned | | | | | |
| | Cary | Durham | Asheville | Raleigh | Saint Paul | City of Lee's Summit | Peoria | Greensboro | Winston-Salem | Boise |
| Aerobic Studios | | 0 | 0 | 1 | 5 | 1 | 27 | 0 | 0 | 3 |
| Equestrian Centers | | 0 | 0 | | 0 | 0 | 0 | 0 | 0 | 1 |
| In-Line Hockey Rinks | | 0 | 0 | | 0 | 0 | 0 | 1 | 0 | 0 |
| Recreation Centers w/Gymnasiums | 3 | 5 | 4 | 16 | 39 | 2 | 1 | 13 | 9 | 1 |
| Recreation Centers w/out Gymnasiums | | 0 | 0 | 18 | 41 | 0 | 2 | 1 | 8 | 1 |
| Senior Citizens Centers | 1 | 0 | 2 | | 1 | 0 (1 in construction) | 1 | 1 | 0 | 0 |
| Walking, Jogging or Running Tracks | | 2 | 0 | | 3 | 1 | 1 | 0 | 1 | 0 |
| Climbing Walls (permanent) | | 0 | 1 | | 0 | 0 | 1 | 0 | 0 | 0 |
| Weight Rooms | | 1 | 3 | 15 | 8 | 1 | 1 | 3 | 0 | 1 |
| Others: Please List | Nature Center (1) | N/A | | | | | | | 0 | 2- Ice rink |

| Outdoor Facility Type | | | | | Number Owned | | | | | |
|---------------------------------------|------|--------|-----------|---------|--------------|--|--------|------------|-------------------------|--------------------------|
| | Cary | Durham | Asheville | Raleigh | Saint Paul | City of Lee's Summit | Peoria | Greensboro | Winston-Salem | Boise |
| Concession Stands | 6 | 2 | 15 | 6 | 18 | 6 | 7 | 20 | 4 | 3 |
| Disc/Frisbee Golf Courses | | 2.5 | 1 | 2 | 1 | 0 | 0 | 1 | 0 | 1 |
| Equestrian Areas | | 0 | 0 | | 0 | 0 | 0 | 0 | 1 | 1 |
| Ice Skating Rinks | | 0 | 0 | | 16 hockey | 0 | 2 | 1 | 1 | 0 |
| Picnic Shelters | 20 | 66 | 19 | 26 | 7 | 12 (2 more in construction) | 89 | 40 | 51 | 0 |
| Playgrounds/ Totlots | 16 | 55 | 20 | 63 | 80 | 20 | 40 | 100 | 49 | 71 |
| Rope Courses | 1 | 1 | 0 | | 0 | 0 | 0 | 0 | 0 | 0 |
| Climbing Walls (permanent) | | 0 | 0 | | 1 | 0 | 1 | 0 | 0 | 0 |
| In-Line Hockey Rink | | 0 | 1 | 1 | 0 | 1 | 1 | 0 | 0 | 0 |
| Walking, Jogging or Running Tracks | | 0 | | 2 | 0 | 0 | 4 | 0 | 11 | 0 |
| Skateboard Parks | 1 | 0 | 1 | | 2 | 2 | 1 | 0 | 0 | 3 |
| Dog Parks | 1 | 2 | 2 | 2 | 1 | 1 | 3 | 1 | 1 | 1 |
| Others: Please List | | N/A | 1 | | | Climbing Rocks(2) Walking/Nature Trails (14) | | | Soap Box Derby Track | 1- BMX dirt jump park |

| Cultural Facility | | | | | | | | | | |
|---|------|--------|-----------|---------|-----------------------------|-------------------------|--------|------------|---------------|-------|
| Type | | | | | Number Owned | | | | | |
| | Cary | Durham | Asheville | Raleigh | Saint Paul | City of Lee's Summit | Peoria | Greensboro | Winston-Salem | Boise |
| Amphitheaters | 2 | 0 | 1 | 3 | 1 | 0 (1 in construction) | 1 | 1 | 3 | 0 |
| Arts Centers | 1 | 0 | 1 | 2 | 0 | 0 | 2 | 1 | 2 | 0 |
| Auditoriums | 1 | 0 | 1 | 2 | 3 | 0 | 0 | 0 | 1 | 0 |
| Historic or Cultural Centers (indoor) | | 2 | 0 | 3 | 0 | 0 | 1 | 3 | 3 | 0 |
| Historic or Cultural Centers (outdoor) | | 2 | 0 | | 0 | 0 | | 2 | 2 | 1 |
| Libraries | | 0 | 0 | | 0 | 0 | 2 | 0 | 1 | 0 |
| Museums | | 0 | 0 | | 0 | 0 | 2 | 0 | 1 | 0 |
| Stage Areas | | 0 | 2 | | 0 | 0 | 1 | 2 | 3 | 1 |
| Zoological Areas | | 0 | 1 | | 1 | 0 | 0 | 0 | O | 1 |
| Others: Please List | | N/A | | | 1 Conservatory and 1 Zoo | | | | | 0 |

1 sculpture park, 1 1 (city owned/park arboretum operated)

| Field/ Court Type | | | | | Number Owned | | | | | |
|------------------------------|--------|--------|-----------|---------|-----------------------------|-------------------------|--------|------------|---------------|-------|
| | | Durham | Asheville | Raleigh | Saint Paul | City of Lee's Summit | Peoria | Greensboro | Winston-Salem | Boise |
| Single-Use Fields & | Courts | | | | | | | | | |
| Baseball/ Softball | | | | | | | | | | |
| Fields | 21 | 29* | 26 | 35 | 30 | (6 more in construction | 29 | 62 | 42 | 50 |
| Basketball Courts | | | | | | | | | | |
| (indoor) | | 5 | 4 | 36 | 41 | 5 | 2 | 24 | 10 | 2 |
| Basketball Courts | | | | | | | | | | |
| (outdoor) | 18 | 44.5 | 4 | 50 | | 5 | 39 | 22 | | 26 |
| Bocci | | 0 | 0 | 2 | 2 | 0 | 0 | 2 | 4 | 0 |
| Football Fields | | 2 | 1 | 1 | see multi-purpose fields | (4 under construction | 0 | 6 | 1 | 9 |
| Handball/ | | | | | | | | | | |
| Racquetball Courts | | | | | | | | | | |
| (indoor) | | 6 | 0 | | 2 | 0 | 2 | 0 | 0 | 0 |
| Handball (outdoor) | | 2 | 0 | 1 | 2 | 2 | 0 | 0 | 0 | 0 |
| Horseshoe Courts | | 2 | 0 | 4 | 5 sites | 11 | 2 | 33 | 24 | 4 |
| Sand Volleyball | | | | | | | | | | |
| Courts | 10 | 1 | 4 | 8 | 2 | 2 | 11 | 5 | 5 | 6 |
| Shuffleboard Courts (indoor) | | 0 | 0 | | 0 | 0 | 0 | 0 | 1 | |
| Shuffleboard Courts | | 0 | U | | U | U | U | U | 1 | U |
| (outdoor) | | 2 | 1 | | 0 | 0 | 0 | 2 | 1 | 0 |
| Soccer Fields | | | | | | | | | | |
| (indoor) | | 0 | 0 | | 0 | 0 | 0 | 3 | 2 | 0 |
| Soccer Fields | | | | | _ | | | | | |
| (outdoor) | 17 | 15 | 6 | | 3 | 8 | 0 | 28 | 43 | 44 |
| Tennis Courts (indoor) | | 0 | 0 | | 0 | 0 | 0 | 8 | 0 | o |

| | | | | | | City of Lee's | | | | |
|-------------------------|------------|----------------------------------|-----------|-----------------|-----------------------|-------------------------|-----------------|-------------|---------------|------------------|
| | Cary | Durham | Asheville | Raleigh | Saint Paul | Summit | Peoria | Greensboro | Winston-Salem | Boise |
| Tennis Courts | | | | | | | | | | |
| (outdoor) | 55 | 72 | 52 | 112 | 58 | 5 (+6 school managed | 24 | 104 | 114 | 76 |
| Multi-Use Fields & C | ourts | | | | | | | | | |
| Multi-Purpose Fields | | | | 23 | 126 | 20 | 45 | 78 | | 9 |
| Indoor Multiple | | | | | | | | | | |
| Recreation Courts | 4 | | | 18 (gymnasiums) | see gymnasiums | 9 | 0 | 131 | | 2 |
| Outdoor Multiple | | some are used as | | | | | | | | |
| Recreation Courts | | mutiple use - none | | | | 0 | 0 | 178 | | 0 |
| Others: Please List | | specifically designed as that | | 26 | | | | | | 1- Archery Range |
| 0.16.0 | | | | | | | | | | |
| Golf Courses | | | | | Number Owned | | | | | |
| | Cary | Durham | Asheville | Raleigh | Saint Paul | City of Lee's Summit | Peoria | Greensboro | Winston-Salem | Boise |
| Driving Ranges | | 0 | 0 | | 2 | 0 | *6 | 3 | 2 | 1 |
| Courses | | 0 | 1 | | 4 | 0 | *6 | 3 | 2 | 1 |
| | | | | | | | *not city owned | | | |
| Trails/Greenways | | | | | Number Owned | | | | | |
| | | | | | | City of Lee's | | | | |
| | Cary | Durham | Asheville | Raleigh | Saint Paul | Summit | Peoria | Greensboro | Winston-Salem | Boise |
| Trail/Greenway in miles | 34.6 miles | 17 miles | 7.5 | 54.65 | miles hard surface/of | 41.0 miles | 27 | 75.74 miles | 18 | 122.5 |

| Aquatic Resources | | | | | 1 | | | | | |
|------------------------------|------|--------|-----------|----------------|--|-------------------------|--------|------------|---------------------|------------------|
| | Cary | Durham | Asheville | Raleigh | Number Owned Saint Paul | City of Lee's Summit | Peoria | Greensboro | Winston-Salem | Boise |
| Spraygrounds | | 4 | 0 | 7 | 1 in construction | 0 | 1 | 0 | 0 | 1 |
| Swimming Pools (indoor) | | 2 | 0 | 1 (+ 1 bubble) | 1 | 1 | 0 | 2 | 0 | 1 |
| Swimming Pools (outdoor) | | 3 | 3 | 7 | 2 | 1 | 3 | 5 | 8 | ϵ |
| Therapy Pools | | C | 0 | 1 | 0 | 0 | 0 | 0 | 0 | C |
| Waterslides | | 0 | 0 | | 2 in construction | 1 | 3 | 0 | 0 | 3 |
| Wading/Kid Pools | | O | 0 | 7 | 2 | 2 | 3 | 0 | 7 | 2 |
| Wave Pools | | 0 | 0 | | 0 | 0 | 0 | 0 | 0 | 0 |
| Boat Launching Facilities | 1 | 2 | 0 | 2 | 5 | 0 | 0 | 5 | 1 | 0 |
| Canoe Access | 1 | 1 | 1 | 5 | 5 | 0 | 0 | 3 | 1 | 5+ |
| Fishing Piers | 1 | 1 | 3 | 6 | 5 | 0 | 2 | 9 | 1 | 12 |
| Open Boat Slips | | 0 | 0 | | 315 | 0 | 0 | 0 | 24 | 0 |
| Covered Boats Slips | | 0 | О | | 32 | 0 | 0 | 0 | 0 | 0 |
| Dry Storage Units | | O | 0 | 43 | | 0 | 0 | 42 | 0 | O |
| Mooring Buoys | | 0 | 0 | | 3 | 0 | 0 | 0 | 0 | 0 |
| Beach Access Facilities | | 0 | 0 | | 1 lake beach, | 0 | 0 | 0 | 0 | 0 |
| Others: Please List | | N/A | | 114 | several miles of accessible river bank | | | | 2- Water Playground | 7- Fishing Areas |
| Overnight Resources | | | | | Number Owned | | | | | |
| | Cary | Durham | Asheville | Raleigh | Saint Paul | City of Lee's Summit | Peoria | Greensboro | Winston-Salem | Boise |
| Cabins | | 0 | | | 0 | 0 | 0 | | | |
| Campsites | | 10 | 0 | 5 | 0 | 0 | 0 | 88 | 0 | (|

| Contracted Operations | | | | | | | | | | |
|--------------------------|--------------|--------|----------------|---------|--|-------------------------|--------|--|-------------------|-------|
| | Cary | Durham | Asheville | Raleigh | Saint Paul | City of Lee's Summit | Peoria | Greensboro | Winston-Salem | Boise |
| | | | Concession | | ComoTown Amusement Center, Blackbear Crossing Concessions and Banquet Center, Como Visitors Center Concessions and Banquet Facilities, Watergate Marina, Lower Harbor Boat Slips by Saint Paul Yacht | | | Golf Course (2), Golf Course Practice Facility (1), Ice Rink | | |
| Please List: | Amphitheatre | | operations (4) | | Club | 0 | | | Tennis Center (1) | |

Total Acreage

| | | | | | | City of Lee's | | | | |
|--------------------------------|--------|--------|-----------|---------|------------|---------------|-----------------|------------|---------------|-------|
| | Cary | Durham | Asheville | Raleigh | Saint Paul | Summit | Peoria, Arizona | Greensboro | Winston-Salem | Boise |
| Regional Park | | 398 | 45 | | 3191 | | 1 | 833 | 1455 | 89.5 |
| Municipal/ County Park | 283.25 | 0 | 638.5 | 2267.18 | | 704 | 1 | 277 | 1007*** | |
| Community Parks | 405.15 | 659 | 202.5 | 1229.74 | 346 | 255 | 4 | 615 | 400 | 173.5 |
| Neighborhood Parks | 137.85 | | 27 | 588.36 | 395 | 53 | 35 | 464 | 274 | 295.6 |
| Mini-Parks | 4.26 | 220 | 8 | 13.27 | 175 | 0.25 | 3 | 77 | 8.7 | 9.5 |
| Other | | | | | | | | | 208.7 | 0 |
| Passive Downtown Mall Parks | | 2 | 9 | 4.37 | 16 | 0.8 | | 0 | 2.4 | 0 |

| | | | Number Owned by School, Leased to P&R | | | | | | | | | |
|--------------|------|--------|---------------------------------------|---------|------------|-------------------------|--------|------------|---------------|--|--|--|
| | | | | | | | | | | | | |
| | Cary | Durham | Asheville | Raleigh | Saint Paul | City of Lee's Summit | Peoria | Greensboro | Winston-Salem | | | |
| School Parks | 3 | 0 | 6 | 3 | 4 | | 27 | 16* | 30 | | | |

* school/ park joint school/ park joint use agreement use agreement

